


Disparities in access to first trimester legal abortion in the public sector in Mexico City: Who presents past the gestational age limit?

Blair G. Darney, PhD, MPH FIAPAC, Lisbon, 2016 Fri, Oct 14, Concurrent session 01, 14:00










Background

- 2007: 1st trimester abortion decriminalized in Mexico City
- Public abortion services (Secretaria de Salud DF)
 - Interrupción Legal de Embarazo ILE
- Gestational age limit = 12 weeks
 - Not eligible for ILE 12+ weeks






Objective

Who presents past the gestational age limit in Mexico City's ILE program?



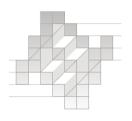


Methods (1)

Data

- Clinical data from the *Interrupción Legal de Embarazo* program, 2007-2015
- 43,139 from 2 clinics (2008-2012)
- 7,830 extracted from paper charts in 2 hospitals (2007-2015)
 - 10% random re-abstraction and data quality check






Methods (2)

- Data
 - Clinical data
 - Socio-demographics
- Primary outcome
 - Presenting for services pat the gestational age limit of 12 weeks gestation

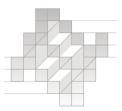




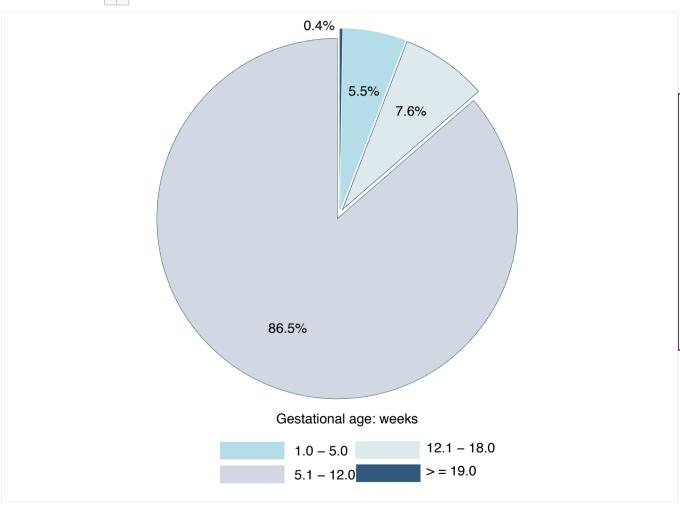
Methods (3)

- Analysis
 - Descriptive and bivariate
 - Multivariable logistic regression models
 - Cluster on clinical site
 - Predicted probabilites/margins
 - Sensitivity analyses
 - Model robust to specification






Results: Gestational age



- N=48,486
- 87% between5-12 weeks
- 8% 12-18 weeks





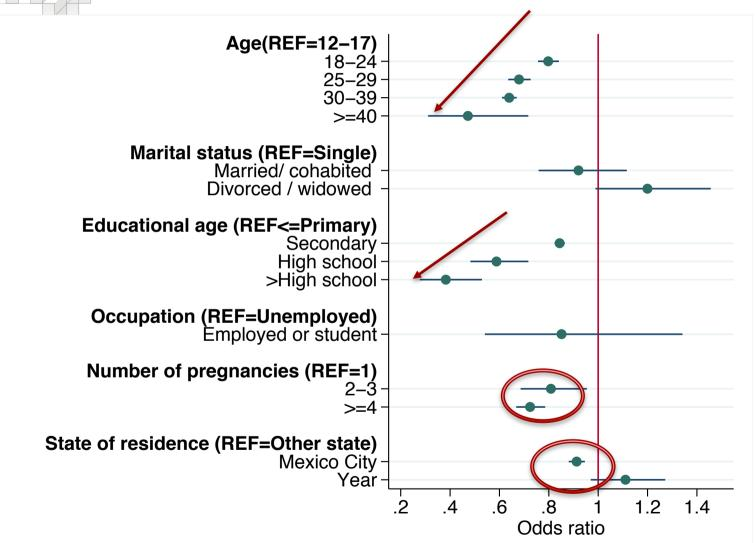
Results: Sample

- 9% Adolescents (12-17)
- 41% not married or cohabiting
- 30% from outside Mexico City
 - 25% from Mexico State, 5% other states
- 35% had not experienced a previous pregnancy

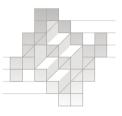




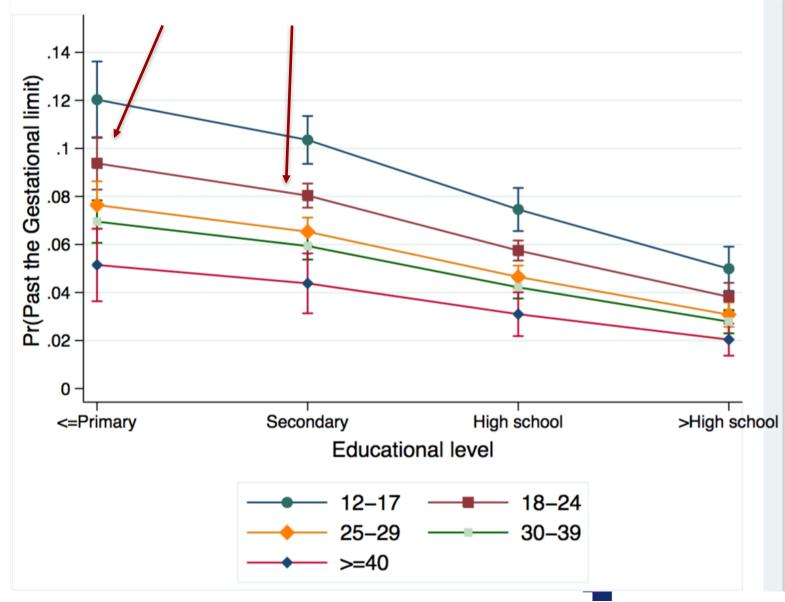
Results: Models








Results: Margins

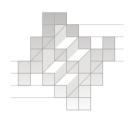




Conclusions

- Key characteristics of delay presenting for abortion services in Mexico City's ILE program:
 - Age & Education
- Diffusion of the law/availability of services
- Efforts to promote earlier
 - Recognition of pregnancy
 - Entry to care for legal abortion
- Should target young and less educated women





Thank you for your attention

blair.darney@insp.mx

Supported by the Society of Family Planning Research Fund (SFPRF9-JI2; Darney, PI)

Authors:

- Biani Saavedra-Avendano
- Patricio Sanhueza
- Raffaela Schiavon
- Ranulfo Rios Polanco
- Laura Garcia
- Blair G. Darney






Extra slides

- ILE: more information
- Table 1. Socio-demographic characteristics of
- Table 2. Multivariable analysis
- Table 3: Predicted probabilities (by age & edu)
- Sensitivity analyses





ILE: more information

- Total numbers in ILE (link)
 - http://ile.salud.cdmx.gob.mx/estadisticas-interrupcion-legal-embarazo-df/



			T
	Donald a constant of the territory	Unit and the	Total
	Past the gestational age limit	Had an abortion	100 (=-49 496)
	8% (n=4,155)	92% (n=44,331)	100 (n=48,486)
Age**		%	
12-17	13.26	8.37	8.79
18-24	49.92		47.54
25-29	18.77	21.49	21.26
30-39	15.91	20.01	19.66
>=40	1.71	2.61	2.53
missing	0.43	0.19	0.21
Marital Status			
Single	34.22	41.61	40.98
Merried/ cohabited	41.66	51.3	50.47
Divorced / widowed	4.67	5.28	5.23
missing	19.45	1.8	3.31
Educational level **			
Primary or lower	8.66	8.70	8.7
Secondary	45.73	46.85	46.76
High school	21.73	31.83	30.96
Geater than high school	4.55		9.53
missing	19.33	2.62	4.05
Occupation **			
		22.2	
Unemployed, housewife	19.18	22.9	22.58
Employed or student	61.16		74.03
missing	19.66	1.86	3.39
State of residence *			
Mexico City	68.21	69.98	69.83
Numer of pregnancies **	08.21	03.38	05.83
1	31.67	35.39	35.07
2-3	33.45	45.53	44.49
>=4	12.35		17.8
missing	22.53		2.64
ye ar**			
2007-2009	29.8	22.08	22.74
2010-2012	67.7		74.12
2013-2015	2.48		3.10
missing	0.02		0.03

Table 1. Sociodemographic characteristics of women who presented for ILE services



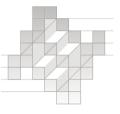


Table 3. Adjusted Probabilities of presenting for abortion services past the gestational limit

0.12	[0.104-0.136]
0.10	[0.093-0.113]
0.07	[0.065-0.083]
0.05	[0.040-0.059]
0.09	[0.082-0.010]
0.08	[0.075-0.085]
0.06	[0.053-0.061]
0.04	[0.032-0.044]
0.08	[0.066-0.086]
0.06	[0.059-0.071]
0.05	[0.041-0.051]
0.03	[0.025-0.035]
0.07	[0.060-0.078]
0.06	[0.053-0.064]
0.04	[0.037-0.046]
0.03	[0.023-0.032]
0.05	[0.036-0.066]
0.04	[0.031-0.056]
0.03	[0.021-0.040]
0.02	[0.013-0.027]
	0.10 0.07 0.05 0.09 0.08 0.06 0.04 0.05 0.03 0.07 0.06 0.04 0.03

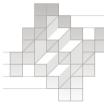


1= Presenting for aborton services past the gestationa	llimit			
0= medication or aspiration abortion				

n= 45,433	OR	CI 95%		
Age (REF=12-18)				
19-24	0.80**	[0.756 - 0.841]		
25-29	0.68**	[0.636 - 0.727]		
30-39	0.64**	[0.610 - 0.670]		
>=40	0.47**	[0.311 - 0.717]		
Marital status (REF= Single)				
Merried/ cohabited	0.92	[0.759 - 1.116]		
Divorced / widowed	1.2	[0.989 - 1.456]		
Educational age (REF= primary or lower)				
Secondary	0.84**	[0.823 - 0.865]		
High school	0.59**	[0.482 - 0.717]		
Geater than high school	0.38**	[0.277 - 0.529]		
Occupation (REF=Unemployed, housewife)				
Employed or student	0.85	[0.541 - 1.342]		
Numer of pregnancies (RFE=1)				
2-3	0.81*	[0.686 - 0.954]		
>=4	0.72**	[0.668 - 0.785]		
State of residence (REF= Other state)				
Mexico City	0.91**	[0.881 - 0.946]		
Year	1.11	[0.970 - 1.272]		
** p<0.01, * p<0.05				

Table 2. Multivariable analysis





Sensitivity analyses: Models

- With and without variables missing data
- Separate out estado de Mexico
- Municipality-level deprivation index
- Exclude facility with very low (2%) proportion of cases beyond 12 weeks
- Stratified by health facility

